

TECHNICAL DATA SHEET

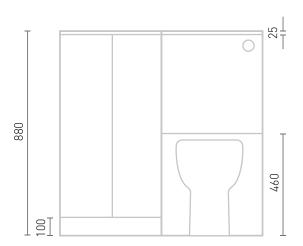
Furniture Range:

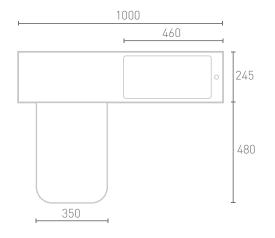
Style I-Suite Type:

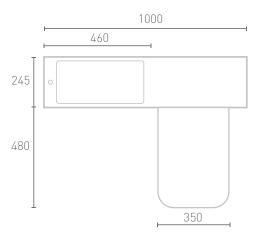
Code: N110130 N110230 N110330 N110430 N110530 N110730 LH/RH

v5 05/22 Version/Date:









Information: Basin unit WC unit One piece basin/WC top Dual flush concealed cistern Lune comfort height BTW pan & soft-close seat Soft-close doors

<u>Guarantee/Aftercare</u>: During installation extra care must be taken to avoid damaging the fittings. We provide a guarantee against faulty manufacture or materials (excluding serviceable parts), providing they have been installed, cared for and used in accordance with our instructions and good plumbing practice.











Phoenix Whirlpools Ltd. Unit 8, Leeds 27 Industrial Estate, Bruntcliffe Ave. Morley, Leeds LS27 OLL Tel: 0113 201 2260 Email: sales@phoenix-uk.com Web: www.phoenix-uk.com